LED Double Flash Beacon



- LED Double Flash Beacon in attractive auadratic form
- Intense double flash with low power consumption
- Innovative connector to create traffic light combinations
- Easy assembly due to quick-release screws
- Thread/membrane combination keeps cabling requirements to a minimum



85 mm x 85 mm x 72 mm Dimensions (L x H x W):

PP-GF, black Housing: Lens: PC, transparent

Connection: Screw terminal with wire protection, max. 1.5 mm²

Fixing: Wall, base and ceiling mounting

Current consumption: Max. 80 mA at 24 V

Equipment: Eight self-sealing membranes for cable entry

without tools

Eight integrated M 20 threads, no nuts required

Optional use of a cable gland,

thread length of cable gland ≤ 9 mm (accessory)

Assembly: Incl. snap-on fixing bracket (optional use)



Intense double flash effect with low power consumption

ORDER SPECIFICATIONS:

Voltage	12 V ==	24 V	115-230 V~
red	853 110 54	853 110 55	853 110 60
green	853 210 54	853 210 55	853 210 60
yellow	853 310 54	853 310 55	853 310 60
clear	853 410 54	853 410 55	853 410 60
blue	853 510 54	853 510 55	853 510 60

ACCESSORIES:

Connector for traffic light combinations	975 853 01
(For further information see page 119)	
Cable gland M 20 x 1.5 mm	975 853 02

8 mm thread length, required for protection rating IP 67



Time-saving alternative: The snap-on fixing bracket (included in assembly)

ADDITIONAL INFORMATION:

Save time installing the product

To fix the 853 beacon to the wall four holes have to be drilled. To speed things up the snap-on fixing bracket delivered with the beacon offers a time-saving alternative: simply drill two holes to attach the fixing bracket to the wall and snap the beacon onto it.

The cable can be fed through one of the eight self-sealing membranes without any tools saving 30% of the usual installation time. Once the cable has been connected to the terminals, the lens can be clipped onto the base and secured using the four captive quick-release



TECHNICAL DIAGRAMS:

see page 287



Easy assembly due to quick-release screws









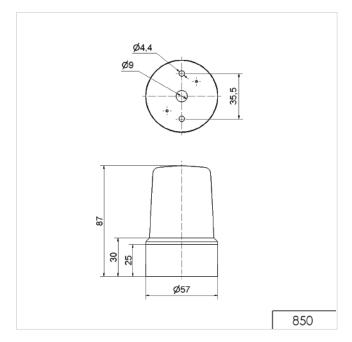


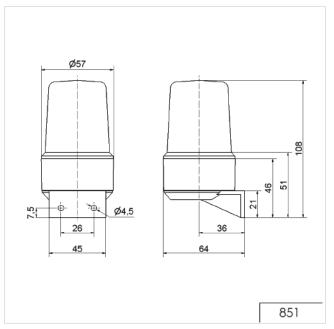
With cable

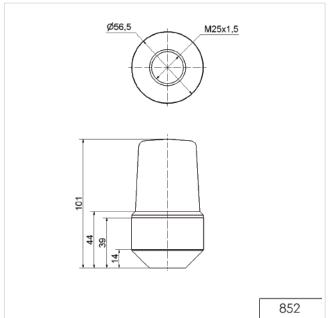


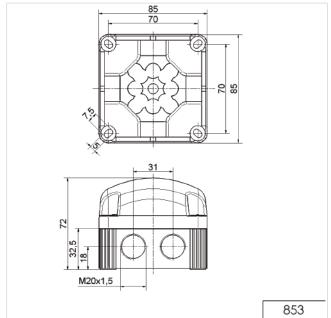












<u>^</u>

ADDITIONAL INFORMATION:

You are welcome to request the technical diagrams in digital form. The relevant 3D models, instruction leaflets and connection diagrams can be obtained from us or downloaded from our homepage at any time.