
# .steute

# Wireless





Catalogue





# 6 The Company

# **PRODUCTS**

- 12 RADIO TECHNOLOGY 868 MHZ
- 22 A.
- 14 Radio receivers / Radio repeater
- 14 Series RF Rx EN868-1W
- 15 Series RF Rx EN868-4W
- 16 Series RF Rx EN868-2W-RS232
- 17 Radio Repeater RF RxT EN868-1K
- 18 Wireless multifunction handles
- 18 Series RF TG
- 19 Series RF TGM



- 20 Wireless position switches
- 20 Series RF 10 H
- 22 Series RF 95
- 28 Series RF 96
- 34 Series RF 41
- 44 Series RF 98



- 48 Wireless command devices
- 48 Series RF BF 72
- 52 Series RF BF 94
- 56 Series RF 95 RS SW



- 60 Wireless pull-wire switches
- 60 Series RF 95 WH/90°
- 61 Series RF 41 Z



- 62 Wireless foot switches
- 62 Series RF KF
- 63 Series RF GFI
- 64 Series RF GFSI



- 66 Wireless magnetic sensors
- 66 Series RF RC 10
- 67 Series RF GS

# 72 RADIO TECHNOLOGY 2.4 GHZ



- 74 Radio receiver
- 74 Series RF RxT SW 2.4



- 76 Wireless foot switches
- 76 Series RF GFI SW 2.4
- 77 Series RF GFSI SW 2.4
- 78 Accessories



# // SAFE SWITCHGEAR FOR DEMANDING AND CRITICAL APPLICATIONS

# Wireless

# **Automation**



# Extreme



# Meditec



»Safe switchgear for demanding and critical applications«. True to this motto, steute has been providing its customers with innovative, practical and durable switchgear solutions – for over 50 years.

When our customers are successful, so are we. Because we always focus on our customers, our company has grown steadily and sustainably over the last decades. Steute is committed to continuing this growth – in close cooperation with our customers.

We are situated in East Westphalia, a key region for machine building and electrical goods manufacturing. It is home to qualified specialists committed to developing and manufacturing innovative products. It is also the location of renowned universities, research and educational institutions to which we maintain healthy contacts.

Markets are no longer restricted by national borders. This is why our products are developed and tested for extreme conditions all over the world. We take care to ensure that our products are always certified according to the latest international standards. In every industrial or emerging nation in the world, steute has access to qualified specialists who can guarantee competent support and a quick service.

As a medium-sized company we are able to react with speed to customer wishes and market trends. We are continually developing innovative products and using new technologies as we consistently open up new fields of application for our switchgear.

steute is currently active in four different business fields, producing switchgear, sensors and control units for use in industry and in medical equipment:

#### Wireless

Cable free switchgear and sensors for use in machinery and process plants. These industrial-strength wireless switches communicate with higher level control systems via reliable radio transmission. »Energy harvesting« can play a major role in these products.

#### Automation

Standard and customised switchgear for machinery and process plants. Tried and tested electromechanical and non-contact technologies for classical applications in industrial automation and process control – always with a view to the latest global requirements.

#### Extreme

Switchgear and sensors for use in extreme environments or under extreme conditions. Certified products for use in hazardous areas worldwide (e. g. ATEX, IECEX, GOST).


# Meditec

A comprehensive range of standard and customised foot and hand controls for medical devices, meeting the highest ergonomic and availability requirements. Produced in accordance with the certified EN ISO 13485 quality management system for medical products.

The following information provides an overview of our standard range of switchgear for complex and demanding applications. We will be happy to provide you with any additional information you require. If you cannot find the solution for your application: just get in touch. We have already helped numerous customers by developing "tailor-made" switchgear for their individual needs.

Marc Stanesby Managing Director steute Schaltgeräte GmbH & Co. KG

# // STEUTE WIRELESS - RELIABLE, MANAGEABLE AND PRACTICE ORIENTATED RADIO TECHNOLOGY - WORLDWIDE APPLICABLE













#### A new business field is introduced

By restructuring its business fields, steute is taking into account the increasingly important share of its product range held by "wireless automation" – and the fact that the enterprise is now in a position to provide a large selection of different radio technologies for industrial automation and the building services industry. The products included in this new "Wireless" business field are all presented in this brochure.

#### Industry makes high demands on wireless devices

Compared to consumer applications, industry and building automation make higher demands on wireless technologies. Radio interference from other wireless systems affects the radio links, as do emissions, e.g. from machine enclosures. steute began to tackle this problem early on – first in its business field Medical Technology, where particularly high demands are made on transmission safety. Soon afterwards wireless switchgear began to be developed for industrial automation.

#### A comprehensive range with different radio standards

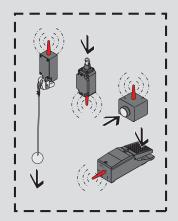
The rapidly growing demand has led to continual expansion of our range. At the beginning, we used available radio standards. However, they limited the application of radio technology in several fields. That is why, in a first step, the steute developers adapted these standards to suit the requirements of its customers. In a second step, steute then developed its own radio standards, which were fully adapted to the industrial environments and feature profiles of wireless communication in the machinery and process plant industry.

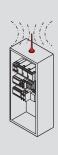
#### A modular system for wireless switchgear

The result: today the business field "Wireless" is able to provide the machinery and process plant industry with numerous different designs of wireless switchgear – e.g. position switches, foot switches, pull-wire switches and different types of operating device. Each device can be combined with different radio technologies. Furthermore, this technology offers a solid platform which meets customer-specific requirements of wireless systems with relatively little effort.

This is why the business field Wireless will continue to expand its range, as well as to open up new applications for wireless switchgear in collaboration with its customers.

# // THE FUTURE INDUSTRIAL AUTOMATION





To a large degree, the efficiency and reliability of industrial production plants depend on the availability of manifold information. Today, this information, concerning for example material flow, maintenance parameters or production parameters, is usually provided by wired sensors. However, wiring involves limitations regarding

- flexibility (conversions, expansions)
- application (vehicles, moveable or rotating parts) or
- availability of information (only at the end of the cable).

These limitations can be overcome by applying radio technology to transmit the data. The wireless connection should not be viewed as a mere cable replacement, however, but as opening up opportunities for the decisive improvement of the entire system process with regard to cost and quality. Crucial success factors for broad wireless solutions in the production environment are:

a. the availability of fail-safe radio communication

b. the availability of maintenance-free and thus self-sufficient, non-battery radio sensors or actuators

c. the profitability of these wireless solutions.

# steute wireless on 2.4 GHz

High demands are made of a wireless radio system designed to control sensors/actuators. Since an additional request means that the radio system needs to be applicable worldwide, it can only be used on the 2.45 GHz ISM-band. For this frequency range, a number of standard components are available. A further advantage, considering the relatively high operating frequency, is that typical industrial sources of interference, such as arcs or spot welding machines, frequency converters, switching power supplies or induction heaters, do not affect the radio systems. Wireless system solutions, often based on the IEEE standards 802.15.1/-Bluetooth or 802.15.4/Zigbee, soon to become established, cannot be applied here owing to the short cycle periods required.

#### A new system with crucial advantages

In order to offer operators a reliable and practical radio technology, steute has developed a new radio standard especially for the machinery and process plant industry. Based on years of experience with different radio technologies, this system represents a new standard. It is a system with crucial advantages: low power consumption, quick link connection, less expensive.

# Much lower power consumption - short connection time.

The system works on the globally accessible 2.4 GHz band and is split into 32 channels. At max. 25 mA, the power consumption is up to 60% lower than with other radio standards. Another advantage of the steute wireless technology is a sleep mode function, which requires only 6  $\mu\text{A}$  of current. By touching a switching function, the system is activated and the radio data link is realized in less than 200 ms (typically 50 to 100 ms). The user does not notice anything, yet benefits from a much longer battery lifespan.

#### All requirements for industrial applications are met

The new radio standard was developed especially for the requirements of an industrial environment. It meets high safety standards; the signal transmission is carried out reliably, even in unfavourable ambient conditions.

#### steute wireless 868 MHz

At the lower levels of the control hierarchy, realization of self-sufficient systems is necessary, since here the greatest customer benefits are realized

Our industrial switching devices are based on the innovative EnOcean radio technology. The sensor modules made by EnOcean use tiny amounts of energy to record sensor values and transmit them by radio. At just 50 µWS, a standard EnOcean radio module can easily transmit a signal over a distance of 300m (outdoors). The secret is the signal duration; the entire process is initiated, carried out and finished in just 16 milliseconds.

In order to operate these sensor modules, steute has developed an energy converter which generates the energy required to operate the modules from its own linear movement. The energy converter is maintenance-free and has a lifespan of far more than 1 million switching cycles. For special cases, where an energy generator cannot be applied owing to special mechanical requirements, durable batteries with a lifetime of up to 10 years can be utilized. Contact us for your requirements profile.

The signal transmission is carried out on the royalty-free SRD (short range devices) band at 868 MHz, up to 10 mW transmission power. Actuation of the steute device spontaneously transmits a very short telegram containing an individual 32-bit ident number, as well as instructions for use. A backup protocol, as well as multiple transmission of this information guarantee highest transmission safety. As an additional safety feature, a periodic status signal is sent to detect interferences in the system in time.

# // WE DESIGN SELF-SUFFICIENT SWITCHGEAR

# This is how the transmission works

# Technical details transmitter

#### **Function**

Multifunction handle switch: On actuation a radio telegram is sent. The processed radio signal is required in order to unlock a solenoid interlock.

#### **Function**

Position switch / Foot switch: A radio telegram is sent on actuation

#### Function

Pull-wire switch: A radio telegram is sent when the wire is pulled.

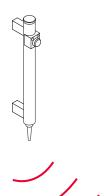
Power supply: Solar cells/electrodyn. energy generator







# Radio switchgear



Switch is actuated





Contact is closed





High signal at receiver

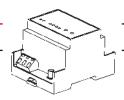




High signal at receiver

Power supply 24 VDC

Transmission values Relay outputs Potential-free 4-channel 868 MHz frequency band



Teach-in mode
Assignation
Transmitter/Receiver

External antenna SMA plug-in connector



# Radio technology 868 MHz

| Radio receivers/repeater                  | 4./ |
|---|-----|
| Series RF Rx EN868-1                      | 14  |
| Series RF Rx EN868-4                      | 15  |
| Series RF Rx EN868-2-RS232                | 16  |
| Series RF RxT EN868-1K                    | 17  |
| Wireless multifunction handles            |     |
| Series RF TG                              | 18  |
| Series RF TGM                             | 19  |
| Wireless position switches                |     |
| Series RF 10                              | 20  |
| Series RF 95                              | 22  |
| Series RF 96                              | 28  |
| Series RF 41                              | 34  |
| Series RF 98                              | 44  |
| Series III 70                             | 44  |
| Wireless command devices                  |     |
| Series RF BF 72                           | 48  |
| Series RF BF 94                           | 52  |
| Series RF 95                              | 56  |
| Wireless pull-wire switches               |     |
| Series RF 95 WH/90°                       | 60  |
| Series RF 41 Z                            | 61  |
| Selles RF 41 Z                            | 01  |
| Wireless foot switches                    |     |
| Series RF KF                              | 62  |
| Series RF GFI                             | 63  |
| Series RF GFSI                            | 64  |
| Wireless magnetic consers                 |     |
| Wireless magnetic sensors Series RF RC 10 | 66  |
|   | ~ ~ |
| Series RF GS M25                          | 67  |
| Acessories                                | 68  |
|   |     |

13

RF 95

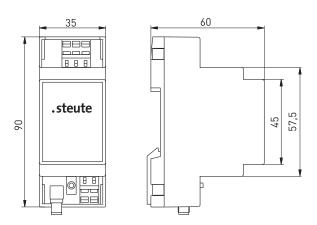
# Radio receivers

# // Series RF Rx EN868-1W

# Features/options

- Thermoplastic enclosure
- EnOcean standard
- 1-channel: potential-free relay outputs
- DC version:1 change-over contacts, NPN- or PNP output
- AC version: 1 change-over contacts
- Transmitter/receiver assignment by teaching mode
- LEDs for indication of switching state
- SMA plug-in connector for external antenna

# // RF RX EN868-1W



Order Number

- RF Rx EN868-1W 24 VDC order-No. 90590001, RF Rx EN868-PNP 24 VDC order-No. 90590003, RF Rx EN868-NPN 24 VDC order-No. 90590002 RF Rx EN868-1W 24 VAC/DC order-No. 90590005

# **Technical Data**

Standards EN 60947-5-1; EN 61000-6-2;

EN 61000-6-3; EN 60068-2-6; EN 60068-2-27; EN 301 489-1; EN 301 489-3; EN 300 220-3

Number of channels

Mounting DIN rail mounting

terminals with CAGE CLAMP WAGO Connection Series 236: 0.08 ... 2.5 mm<sup>2</sup> AWG 28-14

> (incl. conductor ferrules) IP 20 per EN 60529

Degree of protection

Inputs

1 radio channel, max. 10 transmitters

per channel

1 change-over contact (Relay), NPN or PNP Outputs

max. 0.22A AC, 0.08A DC

24 VAC/DC -15% ... +10%

(transistor)

Operating current Ie Operating voltage Ue

I<sub>e</sub>/U<sub>e</sub> of

6A / 250 VAC; 2A / 24 VDC output contacts

Utilisation category AC-15; DC-13 Ui 250 VAC  $U_{imp}$ 2.5 kV

868,3 MHz Frequency green LED for control voltage. Display

yellow LED for switching conditions Switching frequency approx. 9000 telegrams at repetitions/h

Degree of pollution 2 per DIN VDE 0110 Ambient temperature 0 °C ... +55 °C

Storage and transport-

-25 °C ... +85 °C temperature

Vibration resistance NO contact 20g, NC contact 5g

Schock resistance max. 100g

External antenna

always required for optimum sensing range Note inductive loads (contactors, relays etc.) are

to be suppressed by suitable circuitry.

| Type code | RF Rx EN868-1W   |
|-----------|--|
|           | Change-over contact (NPN,<br>PNP transistor output)<br>Radio frequency 868 MHz |
|           | EnOcean standard   |
|           | Radio receiver   |
|           | Radio technology   |

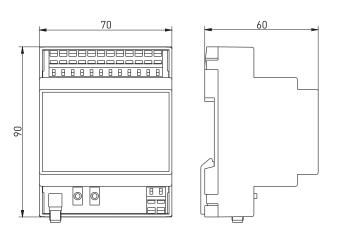
RF magnet antenna with SMA plug-in connector available as accessory, order-No. 01.08.0386.

Mobile field strength indicator EPM 300 for radio field planning is available, order-No. 90598005.

# Features/options

- Thermoplastic enclosure
- EnOcean standard
- 4-channel: potential-free relay outputs
- 4 NO contacts, max. 16 A, 4 change-over contacts, max. 8 A
- Transmitter/receiver assignment by teaching mode
- LEDs for indication of switching state
- SMA plug-in connector for external antenna

# // RF RX EN868-4W



# **Technical Data**

**Standards** EN 60947-5-1; EN 61000-6-2;

EN 60068-2-6; EN 60068-2-27; EN 301 489-1;

EN 301 489-3; EN 300 220-3

Standards 4

Mounting DIN rail mounting

**Connection** terminals with CAGE CLAMP WAGO

Series 236: 0.08 ... 2.5 mm<sup>2</sup> AWG 28-14

(incl. conductor ferrules)

max. 0.25A AC, 0.1A DC

24 VAC/DC -15% ... +10%

Degree of protection

Inputs

4 radio channels, max. 10 transmitters

4 change-over contacts (Relays)

per channel

IP 20 per EN 60529

Outputs Operating current I<sub>e</sub>

Operating voltage U<sub>e</sub>

I<sub>e</sub>/U<sub>e</sub> of

Note

output contacts 6A / 250 VAC; 2A / 24 VDC

 $\begin{array}{ll} \textbf{Utilisation category} & \text{AC-15; DC-13} \\ \textbf{U_i} & 250 \text{ VAC} \\ \textbf{U_{imp}} & 2.5 \text{ kV} \\ \end{array}$ 

Radio frequency 868,3 MHz Display green LED

Display green LED for supply voltage, yellow LED for switching conditions

Switching frequency approx. 9000 telegrams at repetitions/h

Degree of pollution 2 per DIN VDE 0110 Ambient temperature 0 °C ... +55 °C

Storage and transport-

temperature -25 °C ... +85 °C

Vibration resistance NO contact 20g, NC contact 5g

Schock resistance max. 100g

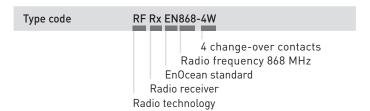
External antenna always required for optimum sensing range

inductive loads (contactors, relays etc.) are

to be suppressed by suitable circuitry.

#### Order Number

- RF Rx EN868-4W order-No. 90590006



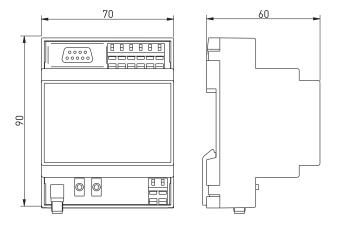
RF magnet antenna with SMA plug-in connector available as accessory, order-No. 01.08.0386.

Mobile field strength indicator EPM 300 for radio field planning is available, order-No.90598005.

#### Features/options

- Thermoplastic enclosure
- EnOcean standard
- 4-channel: potential-free relay outputs
- 4 NO contacts, max. 16 A, 4 change-over contacts, max. 8 A
- Transmitter/receiver assignment by teaching mode
- LEDs for indication of switching state
- SMA plug-in connector for external antenna

# // RF RX EN868-2W-RS232



# Order Number

- RF Rx EN868-2W-RS232 order-No. 90590008

# Technical Data

Standards EN 60947-5-1; EN 61000-6-2;

> EN 61000-6-3; EN 60068-2-6; EN 60068-2-27; EN 301 489-1; EN 301 489-3; EN 300 220-3; RS 232: ANSI/EIA/TIA-232-F-1997

Number of channels

CAGE CLAMP WAGO Series 236: 0.08 ... Connection 2.5 mm<sup>2</sup> AWG 28-14 (incl. cond. ferrules)

Degree of protection IP 20 per EN 60529

Inputs

2 radio channels, max. 10 transmitters

per channel

Outputs 2 change-over contacts (Relays),

RS 232 interface

Operating current Ie Operating voltage Ue

I<sub>e</sub>/U<sub>e</sub> of

max. 0,25A AC, 0,1A DC 24 VAC/DC -15% ... +10%

output contacts Utilisation category

6A / 250 VAC; 2A / 24 VDC AC-15; DC-13

250 VAC  $\mathsf{U}_{\mathsf{imp}}$ 2.5 kV Radio frequency

Display

868,3 MHz

green LED for supply voltage, yellow LED for switching conditions

and baud rate setting

Switching frequency Degree of pollution

approx. 9000 telegrams at repetitions/h 2 per DIN VDE 0110

Ambient temperature 0 °C ... +55 °C

Vibration resistance

NO contact 20g, NC contact 5g

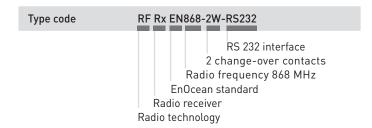
Schock resistance **Baudrate** 

max. 100g 9600 Bd to 57600 Bd

Data bits 8 Stop bit 1 Parity none Flow control

none Note inductive loads (contactors, relays etc.) are

to be suppressed by suitable circuitry.



RF magnet antenna with SMA plug-in connector available as accessory, order-No. 01.08.0386.

Mobile field strength indicator EPM 300 for radio field planning is available, order-No.90598005.

# // Series RF RxT EN868-1K

# Features/options

- Thermoplastic enclosure
- EnOcean standard
- LEDs for indication of switching state
- 868 MHz frequency band
- 35 mm enclosure
- SMA plug-in connector for external antenna

# // RF RXT EN868-1K

# 35 60 .steute .steute

# **Technical Data**

**Standards** EN 60947-5-1; EN 61000-6-2;

EN 61000-6-3; EN 60068-2-6; EN 60068-2-27; EN 301 489-1; EN 301 489-3, EN 300 220-3

Number of channels

Degree of protection

Mounting DIN rail mounting

Connection terminals with CAGE CLAMP WAGO Series 236: 0.08 ... 2.5 mm² AWG 28-14

> (incl. conductor ferrules) IP 20 per EN 60529

 $\begin{array}{lll} \textbf{Operating voltage U_e} & 24~\text{VDC -15 \% ... +20 \%} \\ \textbf{Operating current I_e} & \text{max. 0.08 A DC} \\ \textbf{Frequency} & 868.3~\text{MHz} \end{array}$ 

Display green LED for control voltage,

orange LED: confirmation of telegram approx. 9000 telegrams at repetitions/h

Storage and transport-


Switching frequency

temperature -25 °C ... +85 °C Schock resistance max. 100g

External antenna always required for optimum sensing range

#### Order Number

- RF RxT EN868-1K order-No. 90590004



RF magnet antenna with SMA plug-in connector available as accessory, order-No. 01.08.0386.

Mobile field strength indicator EPM 300 for radio field planning is available, order-No.90598005.

# Wireless multifunction handles

# // Series RF TG

# Features/options

- Thermoplastic enclosure
- Enabling push button
- Integrated solar cell, no battery/rechargeable battery required
- Output signal can be individually configurated at the receiver
- EnOcean-protocol
- Data rate 120 kbps
- No wiring and pipe laying required
- Multi-network capable
- Easy programming of receiver

# // RF TG

# 10 000 030 030 030 047 60 80

# Order Number

- RF TG EN868 order No. 97955914

# **Technical Data**

**Standards** EN 60947-5-1; EN 61000-6-2;

EN 301 489-1; EN 301 489-3; EN 300 220-3

 ${\bf Enclosure} \qquad \qquad {\bf glass-fibre\ reinforced\ thermoplastic\ POM}$ 

Degree of protection IP 67 per EN 60529
Switching system push button
Protection IP 67 per EN 60529

Protocol EnOcean Ambient

temperature  $-20~^{\circ}\text{C}$  ... +65  $^{\circ}\text{C}$  Switching frequency approx. 9000 telegrams at repetitions/h

Voltage supply Solar cell
Frequency 868.3 MHz

Transmission power max. 10 mW
Data rate 120 kbps
Bandwidth channel 280 kHz

Sensing range max. 300 m outside, max. 30 m inside

Mechanical life > 1 million operations

Switching on with empty energy supply < 10 min at 400 lx

Charging time with empty energy supply approx. 6 h at 400 lx, approx. 1.5 h at

1000 lx

Charging time at operation limit Operation time in darkness

1 h at 400 lx, approx. 15 min at 1000 lx

approx. 48 h, with presence signal every 3h, when the goldcap is totally charged at

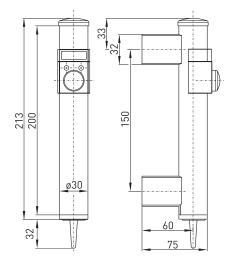
1000 lx

| Type code                             | RF TG EN868                                 |
|---------------------------------------|---|
|                                       | Radio frequency 868 MHz<br>EnOcean standard |
| Multifunction handle Radio technology |   |

# Features/options

- Metal enclosure
- Enabling push button
- Integrated solar cell, no battery/rechargeable battery required
- Output signal can be individually configurated at the receiver
- EnOcean-protocol
- Data rate 120 kbps
- No wiring and pipe laying required
- Multi-network capable
- Easy programming of receiver

# // RF TGM



# Order Number

- RF TGM EN868 order No. 97955001

# **Technical Data**

Standards EN 60947-5-1; EN 61000-6-2;

EN 301 489-1; EN 301 489-3; EN 300 220-3 **Enclosure** stainless steel V2A (14301) or Aluminium

aodised, aluminium black anodised

Protection class IP 67 per EN 60529 Switching system push button Protocol En0cean

**Ambient** 

-20 °C ... +65 °C temperature

Switching frequency Voltage supply Solar cell Frequency Transmission power

Data rate Bandwidth channel

Sensing range

Mechanical life Switching on with empty energy supply Charging time with empty energy supply

Charging time at operation limit Operation time in darkness

approx. 6000 telegrams at repetitions/h

868.3 MHz max. 10 mW 120 kbps 280 kHz max. 300 m outside,

max. 30 m inside > 1 million operations

< 10 min at 400 lx

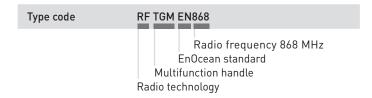
approx. 6 h at 400 lx, approx. 1.5 h at

1000 lx

1 h at 400 lx, approx. 15 min at 1000 lx

approx. 48 h, with presence signal every 3h, when the goldcap is totally charged at

1000 lx



Other handle lengths and several push buttons available on request.

# Wireless position switches

// Series RF 10

# Features/options

- Thermoplastic enclosure
- Output signal can be individually configurated at the receiver
- EnOcean-protocol
- Data rate 120 kbps
- No no wiring and pipe laying required
- Multi-network capable
- Easy programming of receiver
- Mechanical variant



# **Technical Data**

Standards EN 60947-5-1

Enclosure thermoplastic, Polyamid PA 66

Degree of protection IP 67 per IEC 60529

Protocol EnOcean

Ambient

temperature  $-20~^{\circ}\text{C}$  ... + 65  $^{\circ}\text{C}$ 

Switching frequency approx. 9000 telegrams at repetitions/h

Voltage supply
Frequency
Transmission power

Lithium-battery
868.3 MHz
max. 10 mW

**Transmission power** max. 10 r **Data rate** 120 kbps

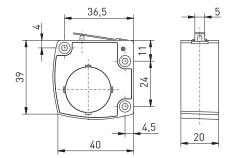
Channel bandwidth 280 kHz Sensing range max. 150 m outside,

max. 30 m inside

Mechanical life > 1 million operations

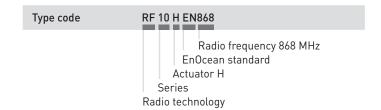
Actuating time min. 80 ms

Note no presence signal available



#### Order Number

- RF 10 H EN868 order No. 10120101





# Wireless position switches

# // Series RF 95

# Features/options

- Thermoplastic enclosure
- To EN 50 047
- Output signal can be individually configurated at the receiver
- EnOcean-protocol
- Data rate 120 kbps
- No power supply, no wiring and pipe laying required
- Multi-network capable
- Easy programming of receiver

# // RF 95

# -6466 20 M20x1,5 32 30 30

# **Technical Data**

Enclosure

EN 60947-5-1; EN 61000-6-2; EN 301 489-1; Standards

EN 301 489-3; EN 300 220-3 Glassfibre reinforced thermoplastic, self-extinguishing UL 94-V0

Cover Glassfibre reinforced thermoplastic,

self-extinguishing UL 94-V0

Electrodynamic energy generator

IP 67 per EN 60529 Protection class

Protocol En0cean **Ambient** 

temperature -20 °C ... +65 °C

approx. 9000 telegrams at repetitions/h Switching frequency Voltage supply

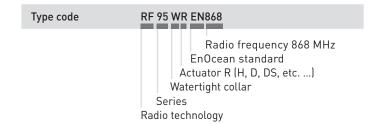
Frequency 868.3 MHz Transmission power max. 10 mW

Data rate 120 kbps Bandwidth channel 280 kHz

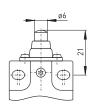
max. 300 m outside, Sensing range max. 30 m inside Mechanical life > 1 million operations

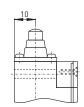
Actuating time min. 80 ms

Note no presence signal available



# // Plunger W





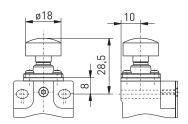
# Features/options

- Actuator type B per DIN EN 50 047
- Watertight collar for protection against penetration of dirt

# Order number

- RF 95 W EN 868 order No. 95902901

# // Cap WK



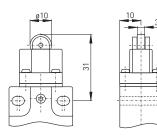
# Features/options

- Suitable for manual actuation

# Order number

- RF 95 WK EN868 order No. 95902902

# // Roller plunger R



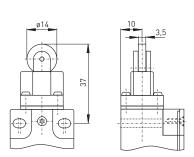
# Features/options

- R: actuator type C per DIN EN 50 047
- Wear-resistant thermoplastic roller
- Metal roller available on request
- Actuator head can be repositioned by 4 x 90°

#### Order Number

- RF 95 R EN868 order-No. 95909901

# // Long Roller plunger RL



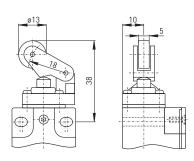
# Features/options

- Wear-resistant thermoplastic roller
- Metal roller available on request
- Actuator can be repositioned by 90°

#### Order Number

- RF 95 RL EN 868 order No. 95911001

# // Roller lever WH



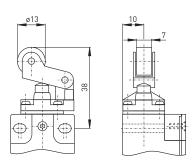
# Features/options

- Actuating speed 0.5 m/s with a vertical actuating angle of  $\alpha$  = 40° and  $\beta$  = 25°
- Actuator type E to DIN EN 50 047
- Watertight collar for protection against penetration of dirt
- Wear-resistant thermoplastic roller
- Actuator head can be repositioned by 4 x 90°
- Metal roller available on request

# Order Number

- RF 95 WH EN 868 order No. 95914001

# // Metal roller lever WHM



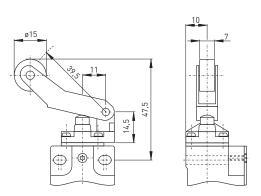
# Features/options

- Actuating speed 0.5 m/s with a vertical actuating angle of  $\alpha$  =  $40^o$  and  $\beta$  =  $25^o$
- Watertight collar for protection against penetration of dirt
- Wear-resistant thermoplastic roller
- Actuator head can be repositioned by 4 x 90°
- Metal roller available on request

# Order Number

- RF 95 WHM EN 868 order No. 95914902

# // Long metall roller lever WHLM



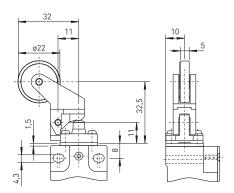
#### Features/options

- Actuating speed 0.5 m/s with a vertical actuating angle of  $\alpha$  = 40°
- Watertight collar for protection against penetration of dirt
- Wear-resistant thermoplastic roller
- Actuator head can be repositioned by 4 x  $90^{\circ}$
- Metal roller available on request

#### Order Number

- RF 95 WHLM EN868 order No. 95916001

# // Thermoplastic roller lever 4K



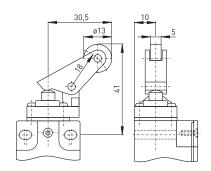
# Features/options

- Actuating speed 0.5 m/s with a vertical actuating angle of  $\alpha$  =  $40^{\rm o}$
- Watertight collar for protection against penetration of dirt
- Actuator head can be repositioned by 4 x 90°
- Metal roller available on request

# Order Number

- RF 95 4K EN868 order No. 95964001

# // Parallel roller lever WPH



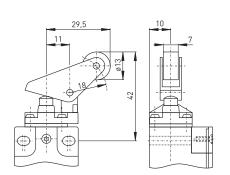
# Features/options

- Actuating speed 0.5 m/s with a vertical actuating angle of  $\alpha$  = 30°
- Watertight collar for protection against penetration of dirt
- Wear-resistant thermoplastic roller
- Actuator head can be repositioned by 4 x 90°
- Actuation from below parallel to plunger axis
- Metal roller available on request

# Order Number

- RF 95 WPH EN868 order No. 95920002

# // Metal parallel roller lever WPHM



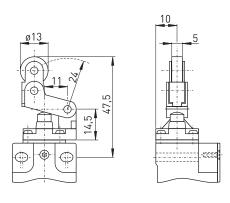
# Features/options

- Actuating speed 0.5 m/s with a vertical actuating angle of  $\alpha$  = 30°
- Watertight collar for protection against penetration of dirt
- Wear-resistant thermoplastic roller
- Actuator head can be repositioned by 4 x  $90^{\circ}$
- Actuation from below parallel to plunger axis
- Metal roller available on request

#### Order Number

- RF 95 WPHM EN868 order No. 95920001

# // Rocking offset roller lever WHKM



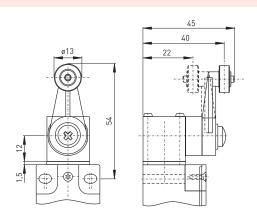
# Features/options

- Actuating speed 0.5 m/s with a vertical actuating angle of  $\alpha$  =  $30^{\rm o}$
- Watertight collar for protection against penetration of dirt
- Wear-resistant thermoplastic roller
- Actuator head can be repositioned by 4 x 90°
- Actuation only possible from one side
- Free movement of actuator from other side
- Metal roller available on request

# Order Number

- RF 95 WHKM EN868 order No. 95918001

# // Rocking roller lever D



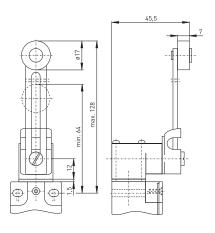
# Features/options

- Lever angle adjustable in 10° steps
- Wear-resistant thermoplastic roller
- Actuator head can be repositioned by 4 x  $90^{\circ}$
- Metal roller available on request

#### Order Number

- RF 95 D EN868 order No. 95921901

# // Adjustable rocking lever DS



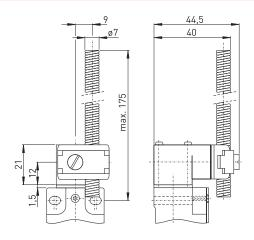
# Features/options

- Position of roller can be adjusted
- Wear-resistant thermoplastic roller
- Actuator can be repositioned by 4 x 90°
- Metal roller available on request

#### Order Number

- RF 95 DS EN868 order No. 95929001

# // Spring-rod lever DF



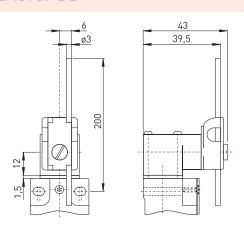
# Features/options

- Lever angle adjustable in 10° steps
- Actuator can be repositioned by 4 x 90°

# Order Number

- RF 95 DF EN868 order No. 95927901

# // Rod lever DD



# Features/options

- Lever angle adjustable in 10° steps
- Actuator can be repositioned by 4 x 90°

# Order Number

- RF 95 DD EN868 order No. 95925001

# .steute

# Wireless position switches

# // Series RF 96

# Features/options

- Thermoplastic enclosure
- Mounting dimensions to DIN EN 50 047
- Output signal can be individually configurated at the receiver
- EnOcean-protocol
- Data rate 120 kbps
- No power supply, no wiring and pipe laying required
- Multi-network capable
- Easy programming of receiver

# // RF 96

# 22 125,5 (2) (\$ 31 32

# **Technical Data**

Standards EN 60947-5-1; EN 61000-6-2; EN 301 489-1;

EN 301 489-3; EN 300 220-3

Glassfibre reinforced thermoplastic, Enclosure

self-extinguishing UL 94-V0

Cover Glassfibre reinforced thermoplastic,

self-extinguishing UL 94-V0

Degree of protection IP 67 per EN 60529

Protocol En0cean

**Ambient** 

- 20 °C ... + 65 °C temperature

Switching frequency max. 9000 telegrams at repetitions/h

Voltage supply Lithium battery (replaceable) ca. 8.5 Ah Capacity

Frequency 868.3 MHz Transmission power max. 10 mW

Modulation principle **ASK** RPS type 2 Telegram type 120 kbps Data rate

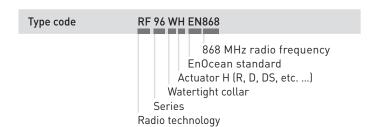
Channel bandwidth 280 kHz Sensing range max. 300 m outside,

max. 30 m im inside

Mechanical life > 1 million operations Actuating time min. 80 ms

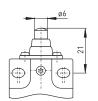
Note

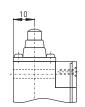
presence signal adjustable ex factory, transmission of battery voltage



# 29

# // Plunger W





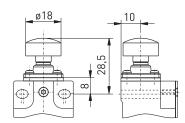
# Features/options

- Actuator type B per DIN EN 50 047
- Watertight collar for protection against penetration of dirt

# Order Number

- RF 96 W EN868 order No. 66020201

# // Cap WK



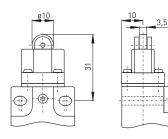
# Features/options

- Suitable for manual actuation

# Order Number

- RF 96 WK EN868 order No. 66080201

# // Roller plunger R



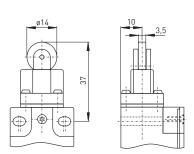
# Features/options

- R: actuator type C per DIN EN 50 047
- Wear-resistant thermoplastic roller
- Metal roller available on request
- Actuator head can be repositioned by 4 x  $90^{\circ}$

# Order Number

- RF 96 R EN868 order No. 66090201

# // Long roller plunger RL



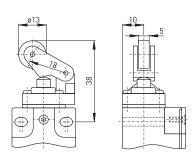
# Features/options

- Wear-resistant thermoplastic roller
- Metal roller available on request
- Actuator head can be repositioned by 4 x 90°

#### Order Number

- RF 96 RL EN868 order No. 66110201

# // Roller lever WH



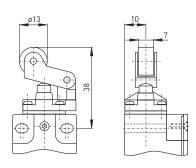
# Features/options

- Actuating speed 0.5 m/s with a vertical actuating angle of  $\alpha$  = 40° and  $\beta$  = 25°
- Actuator type E per DIN EN 50 047
- Watertight collar for protection against penetration of dirt
- Wear-resistant thermoplastic roller
- Actuator head can be repositioned by 4 x 90°
- Metal roller available on request

# Order Number

- RF 96 WH EN868 order No. 66140201

# // Metal roller lever WHM



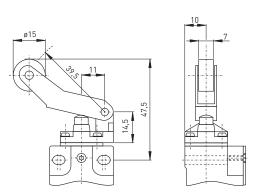
# Features/options

- Actuating speed 0.5 m/s with a vertical actuating angle of  $\alpha$  =  $40^o$  and  $\beta$  =  $25^o$
- Watertight collar for protection against penetration of dirt
- Wear-resistant thermoplastic roller
- Actuator head can be repositioned by 4 x 90°
- Metal roller available on request

# Order Number

- RF 96 WHM EN 868 EN868 order No. 66140202

# // Long metal roller lever WHLM



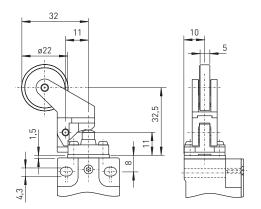
#### Features/options

- Actuating speed 0.5 m/s with a vertical actuating angle of  $\alpha$  = 40°
- Watertight collar for protection against penetration of dirt
- Wear-resistant thermoplastic roller
- Actuator head can be repositioned by 4 x  $90^{\circ}$
- Metal roller available on request

#### Order Number

- RF 96 WHLM EN868 order No. 66160201

# // Thermoplastic roller lever 4K



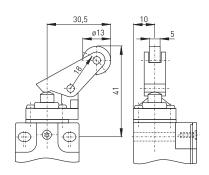
# Features/options

- Actuating speed 0.5 m/s with a vertical actuating angle of  $\alpha$  =  $40^{\rm o}$
- Wear-resistant thermoplastic roller
- Actuator head can be repositioned by 4 x  $90^{\circ}$
- Metal roller available on request

# Order Number

- RF 96 4K EN868 order No. 66640201

# // Parallel roller lever WPH



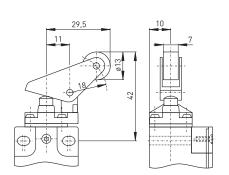
# Features/options

- Actuating speed 0.5 m/s with a vertical actuating angle of  $\alpha$  = 30°
- Watertight collar for protection against penetration of dirt
- Wear-resistant thermoplastic roller
- Actuator head can be repositioned by 4 x  $90^{\circ}$
- Actuation from below parallel to plunger axis
- Metal roller available on request

# Order Number

- RF 96 WPH EN868 order No. 66200201

# // Metal parallel roller lever WPHM



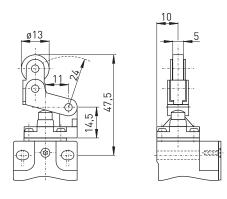
#### Features/options

- Actuating speed 0.5 m/s with a vertical actuating angle of  $\alpha$  =  $30^{\rm o}$
- Watertight collar for protection against penetration of dirt
- Wear-resistant thermoplastic roller
- Actuator head can be repositioned by 4 x  $90^{\circ}$
- Actuation from below parallel to plunger axis
- Metal roller available on request

#### Order Number

- RF 96 WPHM EN868 order No. 66200202

# // Rocking offset roller lever WHKM



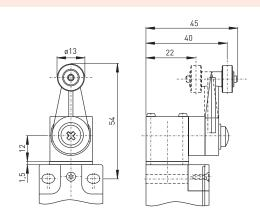
# Features/options

- Actuating speed 0.5 m/s with a vertical actuating angle of  $\alpha$  =  $40^{\rm o}$
- Watertight collar for protection against penetration of dirt
- Wear-resistant thermoplastic roller
- Actuator head can be repositioned by 4 x 90°
- Actuation only possible from one side
- Free movement of actuator from other side
- Metal roller available on request

# Order Number

- RF 96 WHKM EN868 order No. 66180201

# // Rocking roller lever D



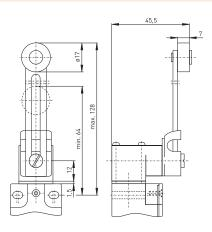
# Features/options

- Lever angle adjustable in 10° steps
- Wear-resistant thermoplastic roller
- Actuator head can be repositioned by 4 x 90°
- Metal roller available on request

#### Order Number

- RF 96 D EN868 order No. 66210201

# // Adjustable rocking roller lever DS



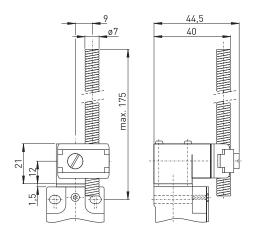
# Features/options

- Lever angle adjustable in 10° steps
- Length of roller lever adjustable
- Wear-resistant thermoplastic roller
- Actuator can be repositioned by 4 x  $90^{\circ}$
- Metal roller available on request

#### Order Number

- RF 96 DS EN868 order No. 66290201

# // Spring-rod lever DF



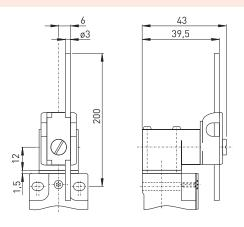
# Features/options

- Lever angle adjustable in 10° steps
- Actuator can be repositioned by 4 x 90°

# Order Number

- RF 96 DF EN868 order No. 66270201

# // Spring-rod lever DD



# Features/options

- Lever angle adjustable in 10° steps
- Actuator can be repositioned by 4 x 90°

#### Order Number

- RF 96 DD EN868 order No. 66250201

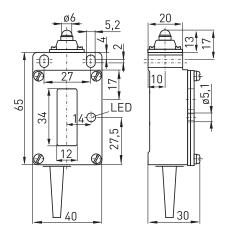
# Wireless position switches

# // Series RF 41

#### Features/options

- Integrated solar cell, no battery/rechargeable battery required
- Output signal can be individually configurated at the receiver
- EnOcean-protocol
- Data rate 120 kbps
- No wiring and pipe laying required
- Multi-network capable
- Easy programming of receiver





# **Technical Data**

 ${\bf Standards} \qquad \qquad {\bf EN~60947\text{-}5\text{-}1;~EN~61000\text{-}6\text{-}2;~EN~301~489\text{-}1;}$ 

EN 301 489-3; EN 300 220-3 Aluminium die-cast, enamelled Glassfibre reinforced thermoplastic

Protection class IP 65 per EN 60529

Protocol EnOcean

Ambient

Enclosure

Cover

temperature  $-20~^{\circ}\text{C} \dots +65~^{\circ}\text{C}$ 

Switching frequency approx. 9000 telegrams at repetitions/h Voltage supply Solar cell

Frequency 868.3 MHz Transmission power max. 10 mW

Data rate120 kbpsBandwidth channel280 kHz

Sensing range max. 300 m outside, max. 30 m inside Mechanical life > 1 million operations

Power consumption
in sleep mode approx. 25 nA
Switching on with

Switching on with empty energy supply < 10 min at 400 lx

Charging time with empty energy supply approx. 6 h at 400

mpty energy supply approx. 6 h at 400 lx, approx. 1.5 h at 1000 lx

Charging time at operation limit Operation time in darkness

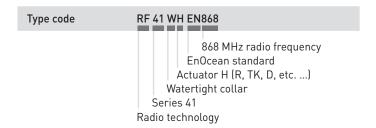
1 h at 400 lx, approx. 15 min at 1000 lx

approx. 48 h, with presence signal every 3h, when the goldcap is totally charged at

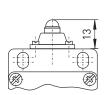
1000 lx min. 80 ms

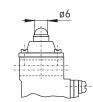
Actuating time

Note presence signal adjustable ex factory



# // Plunger





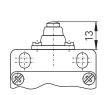
#### Features/options

- Actuating speed 0.5 m/s with a vertical actuating angle of  $\alpha$  = 20°
- Vertical or actuation from side possible
- Actuator with built-in stainless steel ball

#### Order Number

- RF 41 EN868 order No. 41901908

# // Plunger with watertight collar W





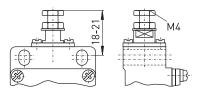
# Features/options

- Actuating speed 0.5 m/s with a vertical actuating angle of  $\alpha$  =  $0^{\rm o}$
- Watertight collar for protection against penetration of dirt

#### Order Number

- RF 41 W EN868 order No. 41902902

# // Adjustable plunger ST



# Features/options

- Actuating speed 0.5 m/s with a vertical actuating angle of  $\alpha$  =  $0^{\rm o}$
- Length-adjustable metal plunger via M4 screw
- For fine adjustment of switching travel

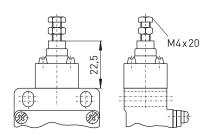
#### Order Number

- RF 41 ST EN868 order No. 41905901

# Wireless position switches

# // Series RF 41, actuators

# // Adjustable plunger collar WST



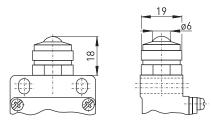
#### Features/options

- Actuating speed 0.5 m/s with a vertical actuating angle of  $\alpha$  =  $0^{\rm o}$
- Length-adjustable metal plunger via M4 screw
- For fine adjustment of switching travel
- Watertight collar for protection against penetration of dirt

#### Order Number

- RF 41 WST EN868 order No. 41906901

# // Ball plunger KU



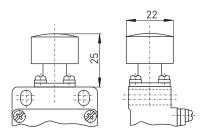
# Features/options

- Actuating speed 0.5 m/s with a vertical actuating angle of  $\alpha$  =  $20^{\rm o}$
- Vertical or actuation from side possible
- Actuator with built-in stainless steel ball

#### Order Number

- RF 41 KU EN868 order No. 41903901

# // Cap WK



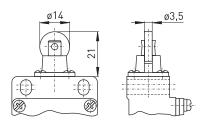
# Features/options

- Large actuating surface
- Safe switching also with unprecise actuation
- Suitable for manual actuation
- Watertight collar for protection against penetration of dirt

# Order Number

- RF 41 WK EN868 order No. 41908901

# // Roller plunger R



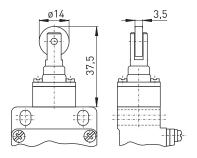
# Features/options

- Actuating speed 0.5 m/s with a vertical actuating angle of  $\alpha$  =30°
- Metal roller
- Actuator can be repositioned by 90°

### Order Number

- RF 41 R EN868 order No. 41909903

# // Roller plunger collar WR



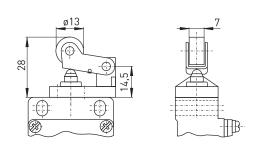
# Features/options

- Actuating speed 0.5 m/s with a vertical actuating angle of  $\alpha$  =25°
- Wear-resistant thermoplastic roller
- Actuator can be repositioned by 90°
- Watertight collar for protection against penetration of dirt
- Metal roller available on request

# Order Number

- RF 41 WR EN868 order No. 41910902

# // Roller lever H



# Features/options

- Actuating speed 0.5 m/s with a vertical actuating angle of  $\alpha$  = 40° and  $\beta$  = 25°
- Thermoplastic roller
- Actuator head can be repositioned by 4 x 90°
- Metal roller available on request
- Actuation from the left should be avoided, since this reduces the mechanical life of the position switch.

### Order Number

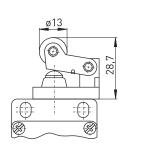
- RF 41 H EN868 order No. 41913907

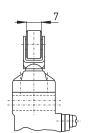
// Series RF 41, actuators

### Note

Actuation of H, WH, HL and WHL actuators from the left should be avoided, since this reduces the mechanical life of the position switch.

# // Roller lever with collar WH





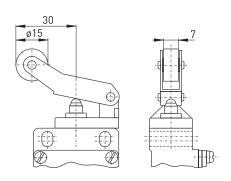
### Features/options

- Actuating speed 0.5 m/s with a vertical actuating angle of  $\alpha$  =  $40^o$  and  $\beta$  =  $25^o$
- Thermoplastic roller
- Actuator head can be repositioned by 4 x  $90^{\circ}$
- Watertight collar for protection against penetration of dirt
- Metal roller available on request
- Actuation from the left should be avoided, since this reduces the mechanical life of the position switch.

### Order Number

- RF 41 WH EN868 order No. 41914902,

# // Long roller lever HL



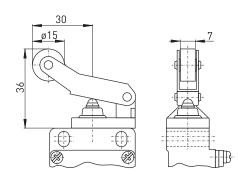
# Features/options

- Actuating speed 0.5 m/s with a vertical actuating angle of  $\alpha$  = 40° and  $\beta$  = 30°
- Thermoplastic roller
- Actuator head can be repositioned by  $4 \times 90^{\circ}$
- Metal roller available on request
- Actuation from the left should be avoided, since this reduces the mechanical life of the position switch.

### Order Number

- RF 41 HL EN868 order No. 41915901,

# // Long roller lever collar WHL



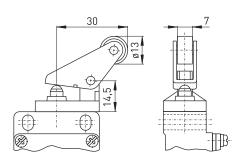
### Features/options

- Actuating speed 0.5 m/s with a vertical actuating angle of  $\alpha$  =  $40^o$  and  $\beta$  =  $30^o$
- Thermoplastic roller
- Actuator head can be repositioned by 4 x 90°
- Watertight collar for protection against penetration of dirt
- Metal roller available on request
- Actuation from the left should be avoided, since this reduces the mechanical life of the position switch.

### Order Number

- RF 41 WHL EN868 order No. 41916901

# // Parallel roller lever PH



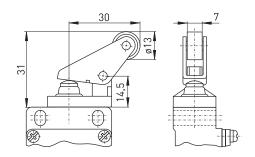
### Features/options

- Actuating speed 0.5 m/s with a vertical actuating angle of  $\alpha$  = 30°
- Actuation from below parallel to plunger axis
- Thermoplastic roller
- Actuator head can be repositioned by 4 x  $90^{\circ}$
- Metal roller available on request

### Order Number

- RF 41 PH EN868 order No. 41919901

# // Parallel roller lever collar WPH



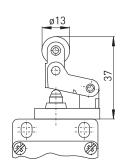
# Features/options

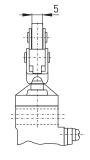
- Actuating speed 0.5 m/s with a vertical actuating angle of  $\alpha$  =  $30^{\rm o}$
- Actuation from below parallel to plunger axis
- Thermoplastic roller
- Actuator head can be repositioned by 4 x 90°
- Watertight collar for protection against penetration of dirt
- Metal roller available on request

# Order Number

- RF 41 WPH EN868 order No. 41920901

# // Rocking offset roller lever HK





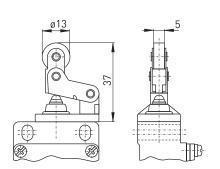
# Features/options

- Actuating speed 0.5 m/s with a vertical actuating angle of  $\alpha$  = 40°
- Actuation only possible from one side
- Free movement of actuator from other side
- Thermoplastic roller
- Actuator head can be repositioned by 4 x 90°
- Metal roller available on request

# Order Number

- RF 41 HK EN868 order No. 41917901

# // Rocking offset roller lever collar WHK



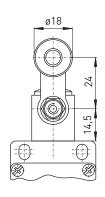
### Features/options

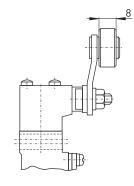
- Actuating speed 0.5 m/s with a vertical actuating angle of  $\alpha$  = 40°
- Actuation only possible from one side
- Free movement of actuator from other side
- Wear-resistant thermoplastic roller
- Actuator head can be repositioned by 4 x 90°
- Watertight collar for protection against penetration of dirt
- Metal roller available on request

### Order Number

- RF 41 WHK EN868 order No. 41918901

# // Rocking lever D





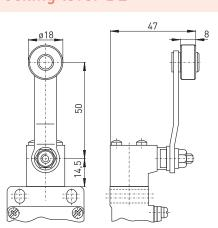
# Features/options

- Actuating speed 0.5 m/s with a vertical actuating angle of  $\alpha$  =  $45^{\rm o}$
- Wear-resistant thermoplastic roller
- Lever angle adjustable in 10° steps
- Actuator can be repositioned by 180°
- Metal roller available on request

# Order Number

- RF 41 D EN868 order No. 41921901,

# // Long rocking lever DL



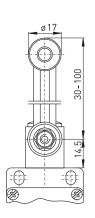
### Features/options

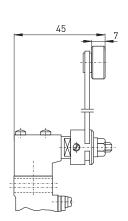
- Actuating speed 0.5 m/s with a vertical actuating angle of  $\alpha$  = 45°
- Wear-resistant thermoplastic roller
- Lever angle adjustable in 10° steps
- Actuator can be repositioned by 180°
- Metal roller available on request

### Order Number

- RF 41 DL EN868 order No. 41923901

# // Adjustable Rocking lever DS





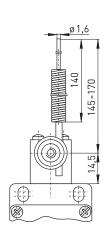
# Features/options

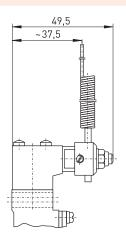
- Actuating speed 0.5 m/s with a vertical actuating angle of  $\alpha$  = 45°
- Wear-resistant thermoplastic roller
- Lever angle adjustable in 10° steps
- Actuator can be repositioned by 180°
- Metal roller available on request

### Order Number

- RF 41 DS EN868 order No. 41929901

# // Spring-rod lever DF





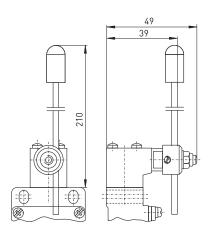
# Features/options

- Actuating speed 0.5 m/s
- Lever angle adjustable in 10° steps
- Actuator can be repositioned by 180°

### Order Number

- RF 41 DF EN868 order No. 41927901

# // Rod lever DD



# Features/options

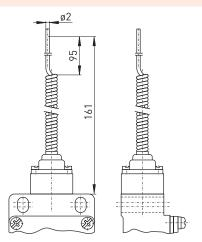
- Actuating speed 0.5 m/s
- Wear-resistant plastic rod
- Lever angle adjustable in 10° steps
- Actuator can be repositioned by 180°

# Order Number

- RF 41 DD EN868 order No. 41925901

# .steute

# // Long spring rod TL



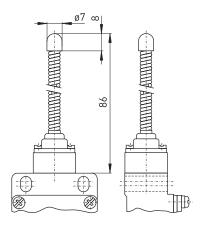
# Features/options

- Spring rods can be actuated from all directions
- Spring rod can be shortened 30 mm in actuating area
- Exact linear actuation not necessary
- Elasticity of the springs allows for deflection above the max. switching angle

### Order Number

- RF 41 TL EN868 order No. 41932901

# // Spring rod with steel tip TF



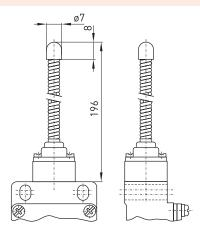
# Features/options

- With rounded steel tip
- Can be actuated from all directions
- Elasticity of the springs allows for deflection above the max. switching angle

# Order Number

- RF 41 TF EN868 order No. 41934902

# // Spring rod with steel tip TFL



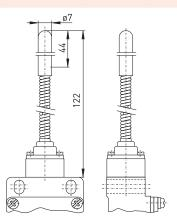
# Features/options

- With rounded steel tip
- Can be actuated from all directions
- Elasticity of the springs allows for deflection above the max. switching angle

### Order Number

- RF 41 TFL EN868 order No. 41938901

# // Spring rod with plastic tip TK



# Features/options

- Wear-resistant thermoplastic tip
- Can be actuated from all directions
- Elasticity of the springs allows for deflection above the max. switching angle

# Order Number

- RF 41 TK EN868 order No. 41936901

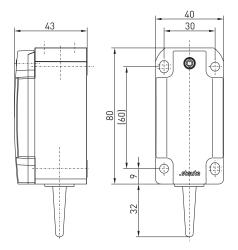
# Wireless position switches

// Series RF 98

# Features/options

- Output signal can be individually configurated at the receiver
- EnOcean-protocol
- Data rate 120 kbps
- No power supply, no wiring and pipe laying required
- Multi-network capable
- Easy programming of receiver





# **Technical Data**

EN 60947-5-1; EN 61000-6-2; EN 301 489-1; Standards

EN 301 489-3; EN 300 220-3 Aluminium die-cast, enamelled

Cover Aluminium, enamelled Protection class IP 67 per EN 60529

Protocol En0cean

**Ambient** 

**Enclosure** 

temperature -20 °C ... +65 °C

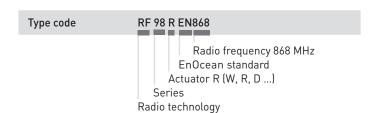
approx. 9000 telegrams at repetitions/h Switching frequency Voltage supply Electrodynamic energy generator

Frequency 868.3 MHz Transmission power max. 10 mW Data rate 120 kbps 280 kHz Bandwidth channel

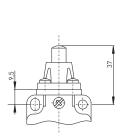
Sensing range max. 300 m outside, max. 30 m inside

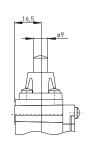
Mechanical life > 1 million operations Actuating time min. 80 ms

Note no presence signal available



# // Plunger W





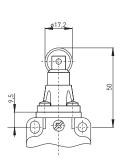
# Features/options

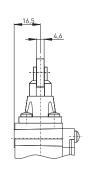
- Actuator type B to DIN EN 50 041
- Actuating speed 0.5 m/s with a vertical actuating angle of  $\alpha$  =  $0^{\rm o}$

### Order Number

- RF 98 W EN868 order No. 93901001

# // Roller plunger R





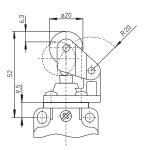
# Features/options

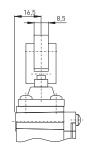
- Actuator type B to DIN EN 50 041
- Actuating speed 0.5 m/s with a vertical actuating angle of  $\alpha$  =  $0^{\rm o}$

### Order Number

- RF 98 R EN868 order No. 93909001

# // Roller lever WH





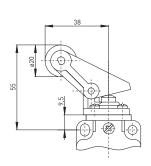
# Features/options

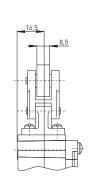
- Actuating speed 0.5 m/s with a vertical actuating angle of  $\alpha$  = 30°
- Actuation to switch from right
- Wear-resistant thermoplastic roller
- Actuator head can be repositioned by 4 x  $90^{\circ}$

# Order Number

- RF 98 WH EN868 order No. 93913001

# // Angled roller lever WPH





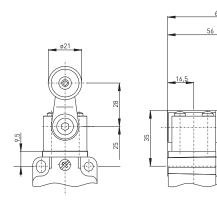
# Features/options

- Actuating speed 0.5 m/s with a vertical actuating angle of  $\alpha$  = 30°
- Actuation parallel to switch from below
- Wear-resistant thermoplastic roller
- Actuator head can be repositioned by 4 x 90°

### Order Number

- RF 98 WPH EN868 order No. 93919001

# // Rocking roller lever D



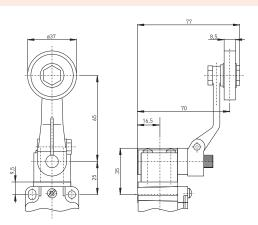
# Features/options

- Actuator type A to DIN EN 50 041
- Actuating speed 0.5 m/s with a vertical actuating angle of  $\alpha$  =  $30^{o}$
- Wear-resistant thermoplastic roller
- Actuator head can be repositioned by 4 x 90°

# Order Number

- RF 98 D EN868 order No. 93921001

# // Long rocking roller lever DL



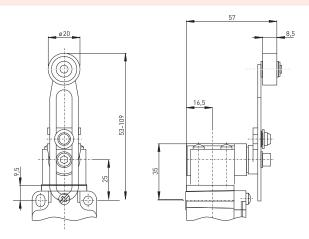
# Features/options

- Actuating speed 0.5 m/s with a vertical actuating angle of  $\alpha$  = 30  $^{\rm o}$
- Wear-resistant thermoplastic roller
- Actuator head can be repositioned by 4 x 90°

### Order Number

- RF 98 DL EN868 order No. 93923001,

# // Adjustable rocking lever DS



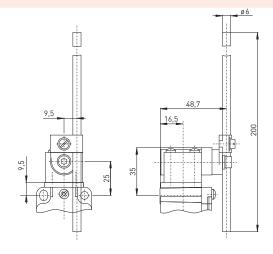
# Features/options

- Actuating speed 0.5 m/s with a vertical actuating angle of  $\alpha$  =  $30^{\rm o}$
- Wear-resistant thermoplastic roller
- Actuator head can be repositioned by 4 x  $90^{\circ}$

# Order Number

- RF 98 DS EN868 order No. 93929001

# // Rod lever DD



# Features/options

- Actuating speed 0.5 m/s with a vertical actuating angle of  $\alpha$  =  $30^{\rm o}$
- Actuator type D to EN 50041

# Order Number

- RF 98 DD EN868 order No. 93925001

### Features/options

- Output signal can be individually configured at the receiver
- EnOcean-protocol
- Data rate 120 kbps
- No power supply, no wiring and pipe laying required
- Multi-network capable
- Easy programming of receiver

# // RF BF 72

# Technische Daten

EN 60947-5-1; EN 61000-6-2; EN 301 489-1; Standards

EN 301 489-3; EN 300 220-3

Enclosure Thermoplastic, Polyamid PA 66 Protection class IP 65 per EN 60529

Protocol

En0cean

**Ambient** 

- 20 °C ... + 65 °C temperature

Switching frequency approx. 9000 telegrams at repetitions/h Voltage supply Electrodynamic energy generator

Frequency 868.3 MHz Transmission power max. 10 mW Data rate 120 kbps

Bandwidth channel 280 kHz

Sensing range max. 300 m outside, max. 30 m inside Mech. life > 1 million operations

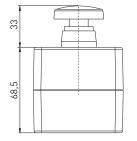
min. 80 ms Actuating time

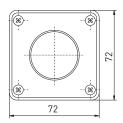
Note No presence signal

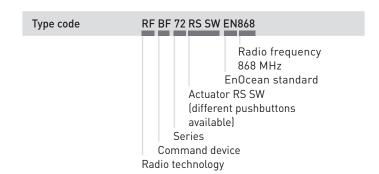
Alternative voltage supply

Lithium battery approx. 2.2 Ah Note

presence signal (configurable ex works)

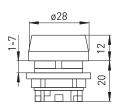






49

# // Push-button RT



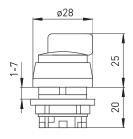
# Features/options

- IP 67 for actuators with diaphragm
- Available with actuator made of stainless steel

# Order Number

- RF BF 72 RT EN868 order No. 69955101

# // Control switch RST



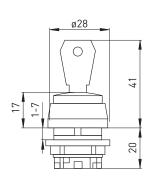
# Features/options

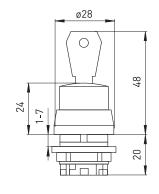
- RST with spring return
- Available with actuator made of stainless steel

### Order Number

- RF BF 72 RSTA 0 <- I EN868 order No. 69957102

# // Key switch RSSA





# Features/options

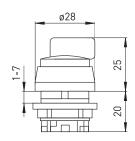
- RSSA key switch with safety cylinder lock (locks against tur ning)
- Standard version always has same key number
- Available in different versions
- Available with actuator made of stainless steel

### Order Number

- RF BF 72 RSSA 14 EN868 order No. 69958101

# .steute

# // Selector switch RW



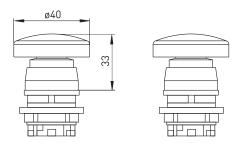
# Features/options

- Available with actuator made of stainless steel

### Order Number

- RF BF 72 RWA 0<-I EN868 order No. 69957101

# // Push-button RS SW




# Features/options

- Available with actuator made of stainless steel

# Order Number

- RF BF 72 RS SW EN868 order No. 69969101
- RF BF 72 RS SW EN868-Li Best.-Nr. 69969201 with Battery



### Features/options

- Output signal can be individually configured at the receiver
- EnOcean-protocol
- Data rate 120 kbps
- No power supply, no wiring and pipe laying required
- Multi-network capable
- Easy programming of receiver

# // RF BF 94

# Technical data

Standards EN 60947-5-1; EN 61000-6-2; EN 301 489-1;

EN 301 489-3; EN 300 220-3 Thermoplastic, Polyamid PA 66

Enclosure Thermoplastic, Polyamic Protection class IP 65 per EN 60529

Protocol EnOcean

Ambient

nperature – 20 °C ... + 65 °C

temperature – Switching frequency a

approx. 9000 telegrams at repetitions/h

Voltage supply E Frequency 8

Electrodynamic energy generator 868.3 MHz

Transmission power Data rate max. 10 mW 120 kbps

Bandwidth channel

280 kHz max. 300 m outside,

Sensing range

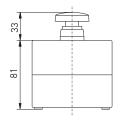
max. 30 m inside
> 1 million operations

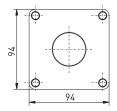
Mech. life Actuating time

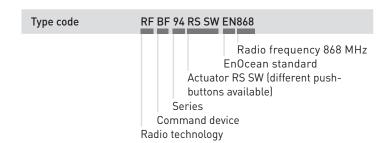
min. 80 ms

Note

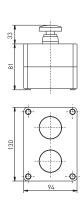
no presence signal available







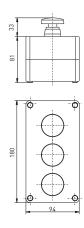
# // 2 Push-buttons



# Features/options

- Available with two actuators
- Available in different versions

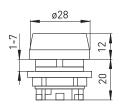
# // 3 Push-buttons



# Features/options

- Available with three actuators
- Available in different versions

# // Push-button RT



# Features/options

- IP 67 for actuators with diaphragm
- Available with actuator made of stainless steel

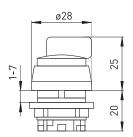
# Order Number

- RF BF 94 RT EN868 order No. 69155101

# Wireless command devices

// Series RF BF 94, actuators

# // Control switch RST



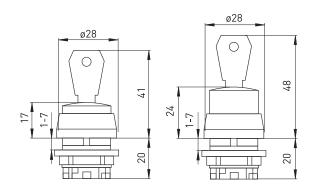
# Features/options

- RST with spring return
- Available with actuator made of stainless steel

# Order Number

- RF BF 94 RSTA 0<-I EN868 order No. 69157101

# // Key switch RSSA



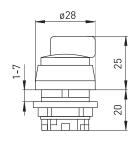
# Features/options

- RSSA key switch with safety cylinder lock (locks against turning)
- Standard version always with the same key number
- Available in different versions
- Up to 20 lock combinations available on request

# Order Number

- RF BF 94 RSSA 14 EN868 order No. 69158101

# // Selector switch RW



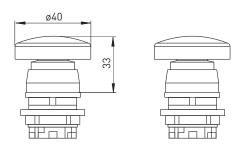
# Features/options

- Available with actuator made of stainless steel

### Order Number

- RF BF 94 RWA 0<-I EN868 order No. 69157102

# // Taster RS SW



Features/options
- Available with actuator made of stainless steel

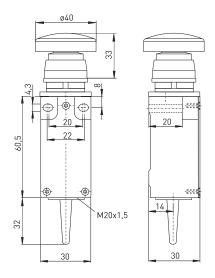
# Order Number

- RF BF 94 RS SW EN868 order No. 69169101

### Features/options

- Mountings to EN 50 047
- Output signal can be individually configurated at the receiver
- Data rate 120 kbps
- No power supply, no wiring and pipe laying required
- Multi-network capable
- Easy programming of receiver





# **Technical Data**

Enclosure

**Standards** EN 60947-5-1; EN 61000-6-2; EN 301 489-1;

EN 301 489-3; EN 300 220-3 Glassfibre reinforced thermoplastic, self-extinguishing UL 94-V0

Cover Glassfibre reinforced thermoplastic,

self-extinguishing UL 94-V0

**Degree of protection** IP 67 per EN 60529

Protocol EnOcean Ambient

temperature  $-20\,^{\circ}\text{C} \dots + 65\,^{\circ}\text{C}$ Switching frequency approx. 9000 telegrams at repetitions/h

Switching frequency Voltage supply Frequency

tage supply Electrodynamic energy generator 868.3 MHz

Transmission power Data rate Bandwidth channel Sensing range max. 10 mW 120 kbps 280 kHz max. 300 m outside,


Actuating time Mechanical life max. 30 m inside min. 80 ms

Mechanical life > 1 million operations
Note no presence signal available

| Type code | RF 95 RS SW EN868                        |
|-----------|--|
|           | 9/9 Mile radio fraguency                 |
|           | 868 MHz radio frequency EnOcean standard |
|           | Actuator RS SW (different pushbuttons    |
|           | available)                               |
|           | Series                                   |
|           | Radio technology                         |

# // Series RF 95, actuators

# // Push-button RT



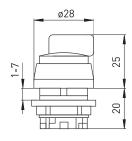
# Features/options

- IP 65 for actuators RT
- IP 67 for actuators with diaphragm M
- Available with actuator made of stainless steel

### Order Number

- RF 95 RT EN868 order No. 95955002

# // Control switch RST



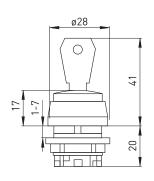
# Features/options

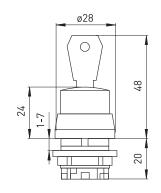
- IP 65
- RST with spring return
- Available with actuator made of stainless steel

### Order Number

- RF 95 RSTA 0<-I EN868 order No. 95957901

# // Key switch RSSA





# Features/options

- IP 65
- RSSA key switch with safety cylinder lock (locks against turning)
- Standard version always has same key number

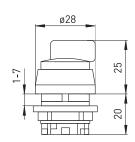
### Order Number

- RF 95 RSSA 14 EN868 order No. 95958901

# Wireless command devices

// Series RF 95, actuators

# // Selector switch RW



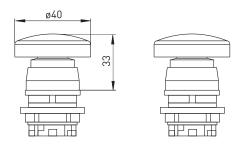
# Features/options

- Available with actuator made of stainless steel

### Order Number

- IP 65
- RF 95 RWA 0<-I EN868 order No. 95957001

# // Push-button RS SW




# Features/options

- IP 65
- Available with actuator made of stainless steel

### Order Number

- RF 95 RS SW EN868 order No. 95955001 (SW = push button »black«)
- RF 95 RS GE EN868 order No. 95956002 (GE = push button »yellow«)



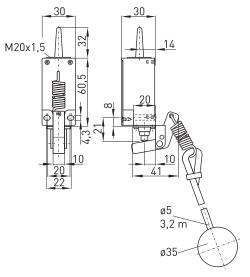
# Wireless pull-wire switches

# // Series RF 95 WH/90°

# Features/options

- To EN 50 047
- Output signal can be individually configurated at the receiver
- EnOcean-protocol
- Data rate 120 kbps
- No power supply, no wiring and pipe laying required
- Multi-network capable





# Order Number

- RF 95 WH/90° EN868 order No. 95914901

# **Technical Data**

Enclosure

EN 60947-5-1; EN 61000-6-2; EN 301 489-1; Standards

EN 301 489-3; EN 300 220-3 Glassfibre reinforced thermoplastic, self-extinguishing UL 94-V0

Cover Glassfibre reinforced thermoplastic, self-extinguishing UL 94-V0

IP 67 per EN 60529 Degree of protection

Protocol En0cean

**Ambient** temperature -20 °C ... +65 °C

Switching frequency approx. 9000 telegrams at repetitions/h

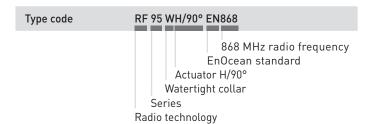
Voltage supply Electrodynamic energy generator

Frequency 868.3 MHz Transmission power max. 10 mW Data rate 120 kbps Bandwidth channel 280 kHz

max. 300 m outside, Sensing range max. 30 m inside

Mechanical life > 1 million operations Actuating time min. 80 ms

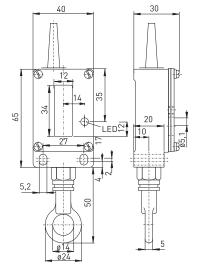
Note no presence signal available



### Features/options

- Metal enclosure
- Integrated solar cell, no battery/rechargeable battery required
- Serial data output, output signal high on actuation
- EnOcean-protocol
- Data rate 120 kbps
- No wiring and pipe laying required
- Multi-network capable
- Easy programming of receiver





# Order Number

- RF 41 Z EN868 order No. 41941901
- RF 41 WZ EN868 order No. 41942901

# **Technical Data**

EN 60947-5-1, EN 61000-6-2, EN 301 489-1, Standards

EN 301 489-3, EN 300 220-3 Enclosure Aluminium die-cast, enamelled Cover Glassfibre reinforced thermoplastic

Protection class IP 65 per IEC/EN 60529

Protocol En0cean

**Ambient** 

temperature -20 °C ... +65 °C

Switching frequency Voltage supply Frequency

Transmission power

Data rate

Bandwidth channel

Sensing range

Mechanical life Switching on with empty energy supply Charging time with empty energy supply

Charging time at operation limit

darkness

approx. 9000 telegrams at repetitions/h

Solar cell 868.3 MHz max. 10 mW 120 kbps 280 kHz max. 300 m outside,

max. 30 m inside > 1 million operations

< 10 min at 400 lx

approx. 6 h at 400 lx, approx. 1.5 h at

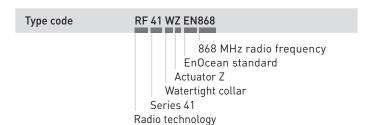
1000 lx

Operation time in

1 h at 400 lx, approx. 15 min at 1000 lx

approx. 48 h, with presence signal every 3h, when the goldcap is totally charged at

1000 lx



# Wireless foot switches

# // Series RF KF

### Features/options

- Metal console, thermoplastic pedal
- Output signal can be individually configurated at the receiver
- EnOcean-protocol
- Data rate 120 kbps
- No wiring and pipe laying required, powered by a lithium ion battery
- Multi-network capable
- Easy programming of receiver



# 

# **Technical Data**

**Standards** EN 60947-5-1; EN 61000-6-2; EN 301 489-1;

EN 301 489-3; EN 300 220-3 zinc die cast console, RAL 9005 glass-fibre reinforced thermoplastic

glass-fibre reinforced thermoplas (PA 66)

Degree of protection IP 67 per EN 60529

Protocol EnOcean

Ambient

Enclosure

Pedal

temperature -20 °C ... +65 °C

Switching frequency approx. 9000 telegrams at repetitions/h

Voltage supply lithium ion battery
Frequency 868.3 MHz
Transmission power max. 10 mW

Data rate 120 kbps Bandwidth channel 280 kHz

Sensing range max. 300 m outside, max. 30 m inside

Mechanical life > 1 million operations

Actuating time min. 80 ms

Note presence signal (configurable ex works)

### Order Number

- RF KF EN868 order No. 88191901

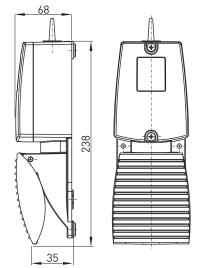
| Type code | RF KF EN868                                 |
|-----------|---|
|           | 868 MHz radio frequency<br>EnOcean standard |
|           | Series                                      |
|           | Radio technology                            |

# 63

### Features/options

- Available with special finish in RAL colour tones
- Output signal can be individually configurated at the receiver
- Data rate 120 kbps
- No power supply, no wiring and pipe laying required
- Multi-network capable





# Order Number

- RF GFI EN868 order No. 53191001

# **Technical Data**

Standards EN 60947-5-1; EN 61000-6-2; EN 301 489-1;

EN 301 489-3; EN 300 220-3

Enclosure aluminium die-cast, enamel finish,

RAL 5011

Cover aluminium die-cast, enamel finish,

**RAL 2004** 

Pedal aluminium die-cast, enamel finish,

**RAL 5011** 

Protection class IP 67 per EN 60529

Protocol EnOcean

**Ambient** 

temperature  $-20~^{\circ}\text{C}$  ...  $+65~^{\circ}\text{C}$ 

Switching frequency approx. 9000 telegrams at repetitions/h Voltage supply Electrodynamic energy generator Frequency 868.3 MHz

Transmission power max. 10 mW
Data rate 120 kbps

Bandwidth channel 280 kHz Sensing range max. 300 m outside,

max. 30 m inside

Mechanical life > 1 million operations

Actuating time min. 80 ms

Note no presence signal available

| Type code | RF GFI EN868            |
|-----------|-------------------------|
|           | 868 MHz radio frequency |
|           | EnOcean standard        |
|           | Series                  |

Radio technology

# Wireless foot switches

# // Series RF GFSI

### Features/options

- With protective shield
- Available with special finish in RAL colour tones
- Output signal can be individually configurated at the receiver
- Data rate 120 kbps
- No power supply, no wiring and pipe laying required
- Multi-network capable



# 151 151 172

# Order Number

- RF GFSI EN868 order No. 53291001

# Technical data

Standards EN 60947-5-1; EN 61000-6-2; EN 301 489-1;

EN 301 489-3; EN 300 220-3

Enclosure aluminium die-cast, enamel finish,

RAL 5011

Pedal aluminium die-cast, enamel finish,

RAL 5011

Protective shield aluminium die-cast, enamel finish,

**RAL 2004** 

Degree of protection IP 67 per EN 60529

Protocol

En0cean

Ambient

temperature  $-20~^{\circ}\text{C}$  ...  $+65~^{\circ}\text{C}$ 

Switching frequency approx. 9000 telegrams at repetitions/h

Voltage supply Electrodynamic energy generator Frequency 868.3 MHz

Transmission power max. 10 mW
Data rate 120 kbps

Bandwidth channel 280 kHz Sensing range max. 300 m outside,


max. 30 m inside

Mechanical life > 1 million operations

Actuating time min. 80 ms

Note no presence signal available

| Type code | RF GFSI EN868                               |
|-----------|---|
|           | 868 MHz radio frequency<br>EnOcean standard |
|           | Series                                      |
|           | Radio technology                            |



# Wireless magnetic sensors

# // Series RF RC 10

# Features/options

- Thermoplastic enclosure
- Output signal can be individually configurated at the receiver
- EnOcean-protocol
- Data rate 120 kbps
- No power supply, no wiring and pipe laying required
- Multi-network capable
- Easy programming of receiver
- Non-contact variant



# 40,5 20 4,5 20 36,5 40

# **Technical Data**

EN 60947-5-1 Standards

thermoplastic, Polyamid PA 66 Enclosure

Degree of protection IP 67 per IEC 60529

Protocol En0cean

**Ambient** – 20 °C ... + 65 °C temperature

approx. 9000 telegrams at repetitions/h Switching frequency Lithium-battery CR 2032 (replaceable)

Voltage supply Frequency 868.3 MHz Transmission power max. 10 mW

Data rate 120 kbps Channel bandwidth 280 kHz

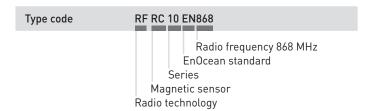
max. 150 m outside, Sensing range max. 30 m inside Mechanical life > 1 million operations

Actuating time min. 80 ms

Note no presence signal available RF actuator required as accessory

# Order Number

- RF RC 10 EN868 order No. 10720101
- MC 4 order No. 05.00.8225



### Features/options

- Magnetic sensor based on GMR effect
- M25 thread
- Output signal can be individually configurated at the receiver
- EnOcean protocoll
- Data rate 120 kbps
- No power supply, no wiring and pipe laying required
- Multi-network capable



# M25x1,5 വ 36,

# Technische Daten

EN 60947-5-1, EN 61000-6-2, EN 301 489-1, Standards

EN 301 489-3, EN 300 220-3

Enclosure Thermoplastic Protection class IP 67 per EN 60529

Protocol En0cean

**Ambient** 

– 20 °C ... + 65 °C temperature Sensing range > 20 mm

< 1 mm Hysteresis

Switching frequency approx. 9000 telegrams at repetitions/h

Standby current 1.5 µA

Battery CR 1632, 140 mAh, not replaceable Voltage supply

Frequency 868.3 MHz max. 10 mW Transmission power Data rate 120 kbps Bandwidth channel 280 kHz

max. 300 m outside, Sensing range max. 30 m inside > 1 million operations

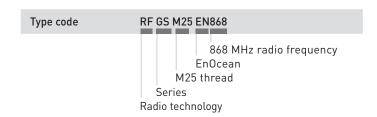
Mechanical life

Actuating time min. 80 ms Note

no presence signal available; Actuator required as accessory

# Order Number

- RF GS M25 EN868 order No. 22580101
- Actuator M 100 N order No. 05.00.8201



# // Remote sender R 101



# Features/options

- 2 channels
- 4 push-buttons / 4 functions
- Order unit: 1 piece

### Order Number

- R 101 order No. 01.08.0282

# // Field strength indicator EPM 300



# Features/options

- Mobile field strength indicator EPM 300 for link range testing
- To measure and indicate the electrical field strength
- Battery not included, requires AA/LR06 cell
- Repeater mode can be selected

# Order Number

- EPM 300 order No. 90598005

# // RF Magnet antenna



# Features/options

- RF magnet antenna with straight SMA plug-in connector without ferrite core
- Cable length 2.5 m
- Order unit: 1 piece

# Order Number

- RF Magnet antenna order No. 01.08.0386

### Note

The antenna must be mounted on a metal plate of min.  $250 \times 250 \text{ mm}$  size.

# // RF SMA antenna socket



# Features/options

- RF SMA antenna socket with 0.5 m extension cable
- Order unit: 1 piece

# Order Number

- RF Magnet antenna order No. 90598001

# // RF SMA antenna extension



# Features/options

- $\ensuremath{\mathsf{RF}}\xspace\,\ensuremath{\mathsf{SMA}}\xspace$  antenna extension cable with straight SMA plug-in connector
- Cable length 3 m
- Order unit: 1 piece

### Order Number

- RF SMA antenna extension cable 3 m order No. 90598002

# // RF Sperrtopf antenna



# Features/options

- RF Sperrtopf antenna suitable for mast mounting up to max. 41 mm diametre
- 260 mm length
- N-connector socket
- 5 dbi gain
- internally grunded as lightning protection
- Order unit: 1 piece

### Order Number

- RF Sperrtopf antenna order No. 90598003
- RF SMA N antenna connecting cable 5 m order No. 90598004
- RF SMA N antenna connecting cable 10 m order No. 90598008

# Radio technology 868 MHz // Accessories

# // RF Magnet antenna

# Arrangement of receiver and switch antenna

Optimum mounting

Possible mounting

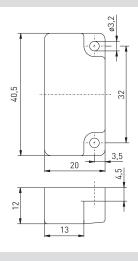




Unsuitable mounting



# // MC 4 actuator



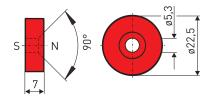
# Features/options

- MC 4 actuator for wireless magnetic sensor RF RC 10
- Order unit: 1 piece

# Order Number

- MC 4 actuator order No. 05.00.8225

# // M100 N actuator



# Features/options

- M 100 N actuator for wireless magnetic sensor RF GS M25  $\,$
- Order unit: 1 piece

### Order Number

- M 100 N actuator order No. 05.00.8201





Radio receivers
// Series RF RxT SW2.4
from page 74

Wireless foot switches
// Series RF GFI SW2.4
from page 76
// Series RF GFSI SW2.4
from page 77

Accessories from page 78

### Features/options

- 4 channel: potential free relay output
- 4 change-over contacts, max. 10 A
- LEDs for signalisation of switching conditions
- SMA-plug-in connector for external antenna

# // RF RXT SW2.4

# 88888888888 90

# Technical data

Standards FCC Part 15.247/ IC RSS-210, 2,4 GHz;

EN 300 440 -1 V1.3.1; EN 300 440 -2 V1.1.2; EN 301 489 -1 V1.6.1; EN 301 489 -3 V1.4.1;

EN 60950; EN 50371; IEC 60601-1;

IEC 60601-1-2

IP 20 per IEC/EN 60529

DIN rail mounting Mounting

clamps with CAGE CLAMP Connection

> WAGO Series 236: 0.08 ... 2.5 mm<sup>2</sup> AWG 28-14 (incl. conductor ferrules)

Degree of protection Operating voltage Ue

24 VDC -15 % ... +10 % Operating current Ie

max. 0.21 A

Inputs 2 transmitters per receiver Outputs 4 change-over contacts (Relays)

 $I_e/U_e$  of

6A / 250 VAC; 2A / 24 VDC output contacts AC-15; DC 13 Utilisation category

Frequency 2.4 ... 2.4835 GHz Display

green LED for control voltage. yellow LED for switching conditions

Interference

resistance per EMC directive Degree of pollution 2 per DIN VDE 0110 Ambient temperature 0 °C ... +55 °C

Storage and transport-

-25 °C ... +85 °C temperature

Vibration resistance NO contact 20g, NC contact 5g

Schock resistance max. 100g

inductive loads (contactors, relays etc.) are Note

to be suppressed by suitable circuitry.

### Order Number

- RF RxT SW 2.4-4W order No. 90590011

Type code RF RxT SW2.4-4W 4 Relais outputs Radio frequency 2.4 GHz Radio receiver Radio technology

RF magnet antenna with SMA plug-in connector available as accessory oder-No. 01.08.0409



# Wireless foot switches // Series RF GFI SW2.4

### Features/options

- Available with special finish in RAL colour tones
- Point-to-Point connection
- Pairing via internal push-button
- Frequency hopping: 32 frequencies (200 hops/s)
- Easy programming of receiver
- Transmission of battery power



# 68

# Technical data

Standards FCC Part 15.247/ IC RSS-210, 2,4 GHz;

EN 300 440 -1 V1.3.1; EN 300 440 -2 V1.1.2; EN 301 489 -1 V1.6.1; EN 301 489 -3 V1.4.1;

EN 60950; EN 50371

Enclosure Aluminium diecast, enamel finish, RAL 5011
Cover Aluminium diecast, enamel finish, RAL 2004

Pedal Aluminium diecast, enamel finish, RAL 5011

Protective shield - IP 67 per EN 60529

Transmission incl. frequency change

equency change max. 20 ms

Synchronisation after

sleep modemax. 200 msPower consumption21 ... 25 mA

Power consumption

sleep mode approx. 56  $\mu A$ 

Voltage supply Lithium battery, type SL 2770

3.6 V/8.5 Ah

Battery life approx. 10 years unused, 240 days at 10 min

actuations per h (8 h/d)

Sensing range max. 20 m Frequency 2.4 ... 2.4835 GHz

Transmission power 1 mW

Ambient

temperature  $-20 \, ^{\circ}\text{C} \dots + 65 \, ^{\circ}\text{C}$ Mech. life  $> 1 \, \text{million operations}$ 

Order Number
- RF GFI SW 2.4 order No. 53191002

| Type code | RF GFI SW2.4            |
|-----------|-------------------------|
|           | Radio frequency 2.4 GHz |
|           | Series                  |
|           | Radio technology        |

# 77

### Features/options

- Available with special finish in RAL colour tones
- Point-to-Point connection
- Pairing via internal push-button
- Frequency hopping: 32 frequencies (200 hops/s)
- Easy programming of receiver
- Transmission of battery power



# 90 151

# Technical data

FCC Part 15.247/ IC RSS-210, 2,4 GHz; Standards

EN 300 440 -1 V1.3.1; EN 300 440 -2 V1.1.2; EN 301 489 -1 V1.6.1; EN 301 489 -3 V1.4.1;

EN 60950; EN 50371

Enclosure Aluminium diecast, enamel finish, RAL 5011 Pedal Aluminium diecast, enamel finish, RAL 5011

Protective shield Aluminium diecast, enamel finish, RAL 2004 Protection class

IP 67 per EN 60529

max. 20 ms frequency change Synchronisation after

max. 200 ms sleep mode Power consumption 21 ... 25 mA

Power consumption sleep mode

Transmission incl.

approx. 56 µA Voltage supply Lithium battery, type SL 2770

3.6 V/8.5 Ah

Battery life approx. 10 years unused, 240 days at 10 min

actuations per h (8 h/d)

Sensing range max. 20 m 2.4 ... 2.4835 GHz Frequency

Transmission power 1 mW

**Ambient** 

– 20 °C ... + 65 °C temperature Mech. life > 1 million operations

Order Number

- RF GFSI SW 2.4 order No. 53291002

Type code RF GFSI SW2.4

Radio frequency 2.4 GHz

Series Radio technology

# // RF magnet antenna 2.4 GHz



# Features/options

- RF magnet antenna with straight SMA plug-in connector without ferrite core
- Cable length 2.5 m
- Order unit: 1 piece

### Order Number

- RF Magnet antenna order No. 01.08.0386

### Note

The antenna must be mounted on a metal plate of min.  $250 \times 250 \text{ mm}$  size.

# // RF SMA Antenneneinbaubuchse



# Features/options

- RF SMA antenna socket with 0.5 m extensia cable
- Order unit: 1 piece

# Order Number

- RF Magnet antenna order No. 90598001

# // RF SMA Antennenverlängerung



# Features/options

- RF SMA antenna extension cable with straight SMA plug-in connector
- Cable length 3 or 5 m
- Order unit: 1 piece

### Order Number

- RF SMA antenna extension cable 3 m order No. 90598002

# // RF magnet antenna

# Arrangement of receiver and switch antenna

Optimum mounting

Possible mounting







Unsuitable mounting







# Notizen



steute develops and manufactures safe switchgear for demanding and critical application. Besides a comprehensive standard range of products for »Wireless, Automation, Extreme and Meditec« applications, we also and increasingly develop customised switchgear for extreme conditions in all four business fields. Some examples: emergency pullwire

switches for the mining industry, position switches for industrial automation and control panels for laser surgery. Our head office is in Löhne, Westphalia, Germany; worldwide sales are conducted through steute's subsidiaries and trading partners.

steute
Schaltgeräte GmbH & Co. KG
Brückenstraße 91
32584 Löhne, Germany
Phone + 49 (o) 5731 745-0
Fax + 49 (o) 5731 745-200
E-mail info@steute.com
www.steute.com