



Web-Site..... www.dnh.no

## **HS-15EExmN(T)**

## **ENGLAND** <u>GERMANY</u> DNH WW Ltd **DNH GmbH**

Phone.....+ 44 1908 275 000 Phone... + 49 040 6569 30-0 Fax....+ 44 1908 275 100 Fax..... + 49 040 6569 30-30 E-mail..... E-mail.....dnh@dnh.co.uk ......dnh@dnh.de

## DNH Speakers Inc

RED

BLUE

Low impedance

Red

İYELLOW GREEN

00

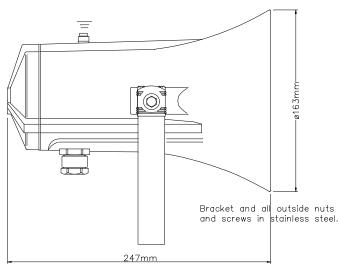
00 000 BLACK

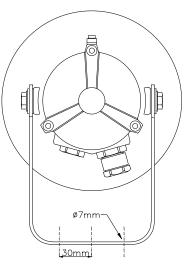
WHITE

WHITE


2,0 W

Phone.....+ 1 484 494 5790 Fax.....+ 1 484 494 5793 E-mail..dnh@dnhspeakers.com





Standard model delivered with two M20



Blue

Ex approved plastic blinding plugs

Certified by / Certification code / Number: NEMKO / EEx de IIB+H2 T5 / 98 ATEX 201

Certified by / Certification code / Number: NEMKO / EEx de IIC T5 / 98 ATEX 201



dBSPL	SPL vs Fred	4
05		
00		
95		
0	///////////////////////////////////////	
5	<u> </u>	
0		
5	<u> </u>	— — — — — — — — — — — — — — — — — — —
0	/	Vw.
5	/	
0		
5		IMS

Specifications	IIB	IIC
Material / Color	Aluminum alloy / RAL7035	
Mounting	Bracket	
Termination	e-chamber, screw terminals	
Weight w/transformer	2,8 kg	
IP-rating (UL equivalent)	67	
Max. / min. amb. temp	60°C / -50°C	
Rated / max. power	15 W / 15 W	
SPL 1W/1m	105 dB	101 dB
SPL rated power	116 dB	113 dB
Effective freq. range	410 – 7000 Hz	420-7000
Dispersion (-6dB) 1kHz / 4kHz	140° / 30°	105° / 35°
Directivity factor, Q 1kHz	2,6	
Options	Impedances, colors, labels	

## Installation, Operation and Maintenance Procedures

- Unscrew lid, lead cable through cable gland and connect to terminal according required power.
- If the Ex-loudspeaker is to be earthed, it must be done correctly using the specially marked screws.
- Tighten cable gland and screw lid back on with 2-3 Nm to assure IP grade.
- Fasten the bracket with three screws and ensure to use all washers in the intended position. (To isolate the main body from the bracket).
- To change the position of the loudspeaker, please adjust the bracket (by loosening / tightening the screws) as
- Use only certified/specified cable glands and blanking plugs.
- Standard model delivered with two M20 Ex approved plastic blinding plugs.
- The loudspeaker should be checked on a regular basis to avoid any build up of debris.
- The aluminum surface of the loudspeaker should be treated regularly with paint at the same interval as with other similar outdoor equipment.
- For optimum performance, always use the correct voltage / power and operate within the frequency limits as stated.
- Do not open loudspeaker when energized.
- This loudspeaker is supplied with a two years warranty against defective workmanship.

DNH reserves the right to alter specifications without notice